The solution for your implant workflow



Controlled insertion of all types of implant with torque of up to 70 Ncm.

W&H accessories



- in one compact location



Transportation case

- > Securely packed for travel
- Space for Implantmed, foot control, straight and contra-angle handpieces

Technical data

	-	
1	٢.	
~	ς.	

0531			
Туре:	Implantmed SI-923	Implantmed SI-915	
Mains voltage:	230 V	120 V	
Permissible voltage fluctuation:	220 - 240 V	110 – 130 V	
Rated current:	0.3 – 0.8 A	0.3 – 1.6 A	
Frequency:	50 – 60 Hz		
Mains fuse (2 pcs):	250 V – T1.6 AH		
Maximum power consumption:	160 VA		
Maximum power output:	80 W		
Maximum torque at motor:	5.5 Ncm		
Motor speed range in the rated voltage range:	300 – 40,000 rpm		
Coolant flow volume at 100%:	at least 90 ml/min		
Dimensions in mm (height x width x depth):	100 x 235 x 240		
Weight in kg:	2.7	2.7 kg	
Foot control:	S-N2		
Straight and contra-angle handpieces:	WI-75 E/KM / S-9 L G / S-11 L G / WS-56	WI-75 E/KM / S-9 L G / S-11 L G / WS-56 L G / WS-75 L G / WS-91 L G / WS-92 L G	
Warranty:	12 months		

Made in AUSTRIA

W&H Dentalwerk Bürmoos GmbH Ignaz-Glaser-Straße 53, Postfach 1

5111 Bürmoos, Austria t +43 6274 6236-0 **f** +43 6274 6236-55 office@wh.com wh.com

#whdentalwerk f (in) video.wh.com

Now at your dealer or wh.com



Transition in the owner, in the owner, where the owner, w

40.000


00000

Ergonomic, simple, powerful.

Respects your needs. Today and tomorrow.

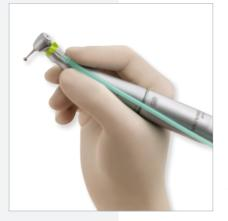
Focus on the essentials

Implantmed impresses users with its intuitive ease of use. You can fully and completely concentrate on the most important aspect: your patients.



Powerful motor

With a motor torque of 5.5 Ncm and a motor speed range of 300 to 40,000 rpm, Implantmed is an impressively powerful instrument.



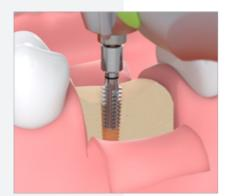
Fatigue-free operation In combination the short motor and the ergonomically shaped contra-angle handpiece are perfectly balanced. You can work for long periods without fatigue or cramp in your hand.

Its new display with auto backlight makes Implantmed easy and

Easy to use

uncomplicated to use.





Stress-free healing The automatic thread cutter function supports you when inserting implants in hard bone. It prevents compression of the bone.

Dr. med. dent. Robert Schwagierek, M. A. dentist specializing in oral surgery.

»Ease of use makes it possible: high degree of safety and high-quality treatment for patients. Maximum efficiency in everyday practice. «

The surgical straight and contra-angle handpieces with mini LED+ and generator

WS-75 L G 20:1	Specially designed for preparation of the implant site and implant insertion.
S-9 L G 1:1 S-11 L G 1:1	Developed for apical resections, osteotomies, sequestrotomies, bone modelling and bone smoothing as well as the extraction of wisdom teeth.
WS-91 L G 1:2,7	Specially designed to improve access in the premolar and molar region as well as for the extraction of wisdom teeth.
WS-56 L G 1:1 WS-92 L G 1:2,7	Designed for osteotomies, sequestrotomies, germectomies, hemisections.

Implantmed with new electric motor EM-19