Pentamix[™] Lite

Automatic Mixing Unit





3M ESPE's ENTRY MODEL to the world of AUTOMATIC MIXING

ONE mixing device **FOR ALL** 3M ESPE impression materials

Combine the portable power of the new Pentamix[™] Lite Automatic Mixing Unit with excellent Imprint[™] 4 VPS and Impregum[™] Polyether Impression Materials and you get the perfect mix of precision and accuracy. Suitable for all viscosities — from highly viscous putty to medium-bodied materials.

Imprint[™] 4 VPS Impression Material

Designed for Speed, Control and Precision.

SPEED. Imprint 4 material offers the fastest intra-oral setting time among leading VPS fast-setting impression materials.

CONTROL. Imprint 4 materials put you in control with adequate working time — a factor for avoiding problems, and for making good impressions with reliable results.

PRECISION. Imprint 4 material is super-hydrophilic, and displaces moisture right from the start in the unset state, which helps prevent detail-disrupting voids.

GET FULL CONTROL OF YOUR PROCEDURE WITH PENTAMIX[™] LITE ...

With its unique swiveling design, the Pentamix[™] Lite Automatic Mixing Unit requires a minimum of space in the upright standby position and it can be stowed in a space-saving way.

Thanks to its low weight and its ergonomic hand grip, the device can also easily be carried from one operatory to another — if desired. Just plug in, switch on and start mixing!



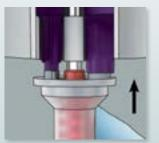
Impregum[™] Polyether Impression Material

With unrivalled product features such as **OUTSTANDING INITIAL HYDROPHILICITY, EXCELLENT FLOW** for highest detail reproduction and precision, and **UNIQUE SNAP-SET** behavior, Impregum polyether material helps to achieve high-quality, finely detailed impressions and perfectly fitting restorations, including fewer costly and time-consuming adjustments or reworks.

Fast and intuitive set-up AND USE



1. Remove the cartridge.



5. Attach a Penta[™] Mixing Tip – Red.



2. Insert Penta[™] Foil Bag with the 3M ESPE impression material of your choice into the cartridge.



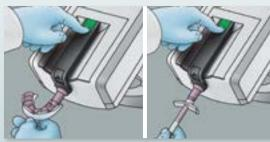
6. Close the latch with an audible click.



3. Insert the cartridge into the Pentamix[™] Lite Automatic Mixing Unit.



4. Turn the wheel (piston) forward.



7. Press the green start button to fill the impression tray or elastomer syringe.

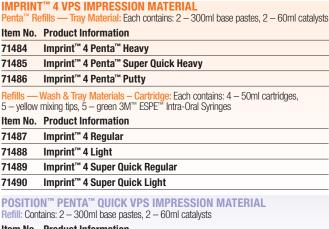
$Penta^{{}^{\scriptscriptstyle{\mathsf{TM}}}} Mixing Tip - Red$

for all Pentamix[™] Devices

- · Enhanced geometry to facilitate insertion in all Pentamix devices
- · Grey cover plate for increased insertion visibility
- New authentication label on packaging ensures that you are using the original

Ordering Information

PENTAMIX [™] LITE AUTOMATIC MIXING UNIT AND ACCESSORIES	
ltem No.	Product Information
77907	Pentamix [™] Lite Automatic Mixing Unit – 120 V/60 Hz Includes: 1 Penta [™] Cartridge for Pentamix [™] Lite
77944	1 Penta [™] Cartridge for Pentamix [™] Lite
77949	Penta [™] Mixing Tips – Red Includes: 50 Mixing Tips
IMPREGUM [™] SOFT POLYETHER IMPRESSION MATERIAL Refills: Each contains: 2 – 300ml base pastes, 2 – 60ml catalysts	
ltem No.	Product Information
31731	Impregum™ Penta™ Soft Medium Body
31741	Impregum™ Penta™ Soft Heavy Body
31765	Impregum™ Penta™ Soft Quick Step Medium Body
31769	Impregum [™] Penta [™] Soft Quick Step Heavy Body
31746	Impregum [™] Penta [™] Soft Light Body Contains: 1 – 300ml base pastes, 1 – 60ml catalysts
31785	Impregum [™] Soft Tray Material Contains: 4 – 50ml cartridges, 10 – polyether tray mixing tips, purple



Item No. Product Information

29063 Position[™] Penta[™] Quick VPS Alginate Replacement – Refill

3M ESPE

Dental Products

2510 Conway Avenue St. Paul, MN 55144-1000 USA 1-800-634-2249

3M Canada

Post Office Box 5757 London, Ontario N6A 4T1 Canada 1-888-363-3685

Customer Care Center: 1-800-634-2249 www.3MESPE.com/PentamixLite

3M, ESPE, Impregum, Imprint, Penta and Pentamix are trademarks of 3M or 3M Deutschland GmbH. Used under license in Canada. © 3M 2013. All rights reserved. Please recycle. Printed in U.S.A. 70-2013-0604-3